



Technical Data Sheet

Specification

CMH235A2V112Z1 (385nm)



BYTECH

Bytech Electronics CO., Ltd is the first company in China to launch the real inorganic package UV LED devices and core components for application based on CMH technology.

CMH technology platform is a kind of package technology which adopts ceramic, metal, hard glass as package materials. CMH technology platform originates independent intellectual property owned by Bytech Electronics CO., LTD, which is suitable for vacuum encapsulation, especially suitable for ensuring reliability of deep UV products.

	新美一光星	科技有象
DESIGN	CHECKED	APPROVED
2017.10.30	2017.10.30	2017.10.30
XIONG	研览专	用 T章IG



High Power UV LED CMH235A2V112Z1

Under Development	
Mass Production	•



ATTENTION

OBSERVE PRECAUTIONS
FOR HANDLING
ELECTROSTATIC
DISCHARGE
SENSITIVE
DEVICES

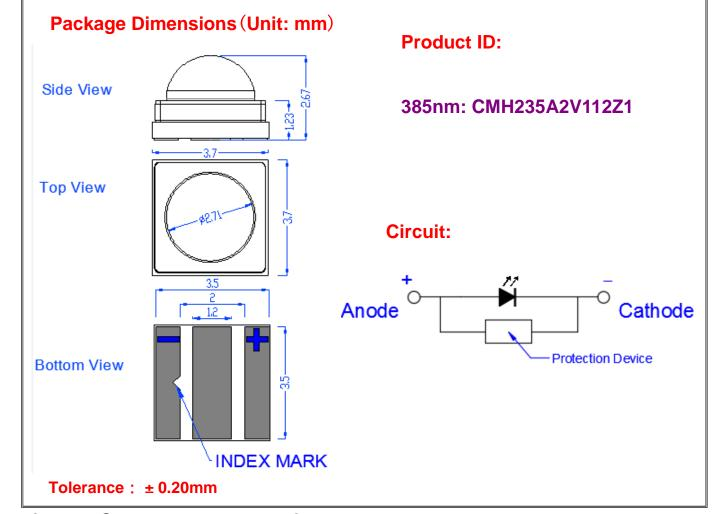


Features

- CMH real inorganic package
- Dimension 3.70mmx3.70mmx2.67mm
- Long operating life
- High reliability
- Superior ESD protection
- RoHS compliant

Applications

- Fluorescent spectroscopy
- Sensors and monitors
- Bio-analysis/detection
- Phototherapy
- UV curing
- Printing
- Coating



Copyright@2017 Bytech Electronics Co., Ltd. All rights reserved.

REV NO: 1.0 DATE: Oct./2017 PAGE: 2 OF 10



HONGLIZHIHUI 鸿利智汇 High Power UV LED CMH235A2V112Z1

Under Development	
Mass Production	•

Characteristics of UV LED

1. Electrical / Optical Characteristics (Ta=25°C,RH=40%)

Parameter	Symbol	Units	CMH235A2V112Z1 (IF=1000mA)
Peak Wavelength [1]	λ_{p}	nm	380-390
Radiant Flux [2]	Ф _е [3]	mW	1491-1860
Forward Voltage [4]	VF	V	3.4-4.2
Thermal Resistance [5]	R_{th}	°C/W	5.0
Spectrum Half Width	Δλ	nm	15
View Angle	2θ _{1/2}	deg	45

Notes:

- [1].Peak wavelength measurement tolerance:±3nm
- [2].Radiant flux measurement tolerance:±10%
- [3]. Φ_e is the total radiant Flux as measured with an integrated sphere
- [4]. Forward voltage measurement tolerance: ±3%
- [5].R_{th} is the thermal resistance between junction to substrate

2. Absolute Maximum Ratings (T_a=25°C,RH=40%)

Parameter	Symbol	Units	CMH235A2V112Z1
Maximum Rating Forward Current	I _{Fmax}	mA	1200
Maximum Rating Junction Temperature	T_{jmax}	°C	125
Operating Temperature Range	T_{opr}	°C	-10 ~ +85
Storage Temperature Range	T_{stg}	°C	-40 ~ +1 00

Notes:

Operating the LED beyond the listed maximum ratings may affect device's reliability and cause permanent damage.

These or any other conditions beyond those indicated under recommended operating conditions are not implied.

The exposure to the absolute maximum rated conditions may affect device reliability.

Copyright@2017 Bytech Electronics Co., Ltd. All rights reserved.

REV NO: 1.0 DATE: Oct./2017 PAGE: 3 OF 10



HONGLIZHIHUI 鸿利智汇 High Power UV LED CMH235A2V112Z1

Under Development	
Mass Production	•

3.Ranks (IF=1000mA, Ta=25℃,RH=40%)

ltem	Rank	Min	Max	Unit
	V2	3.4	3.6	V
Forward Voltage	V3	3.6	3.8	
Forward Voltage	V4	3.8	4.0	V
	V5	4.0	4.2	
Radiant Fulx	R28	1355	1491	mW
	R29	1491	1641	
	R30	1461	1806	
	R31	1806	1987	
Peak Wavelength	W11	390	395	nm
	W12	395	400	nm

Notes:

REV NO: 1.0 DATE: Oct./2017 PAGE: 4 OF 10

^{*}Forward voltage measurement tolerance:±3%

^{*}Radiant flux measurement tolerance:±10%

 $^{^{\}star}\Phi_{\text{e}}$ is the total radiant Flux as measured with an integrated sphere

^{*}LEDs from the above ranks will be shipped.

^{*}The rank combination ratio per shipment will be decided by Bytech.

^{*}Peak wavelength measurement tolerance:±3nm

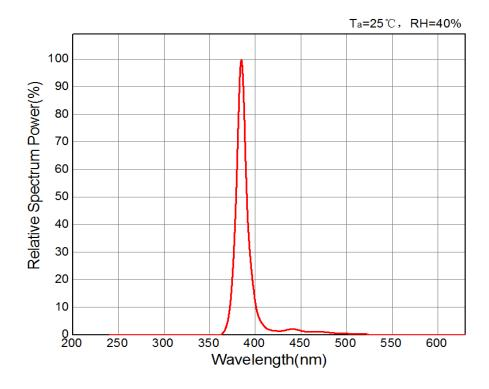


HONCLIZHIHUI 鸿利智汇 High Power UV LED CMH235A2V112Z1

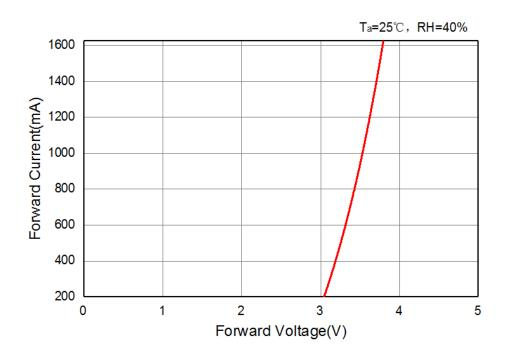
Under Development	
Mass Production	•

Characteristics Diagrams

1.Relative Spectrum Power Distribution



2.Forward Voltage vs Forward Current



Copyright@2017 Bytech Electronics Co., Ltd. All rights reserved.

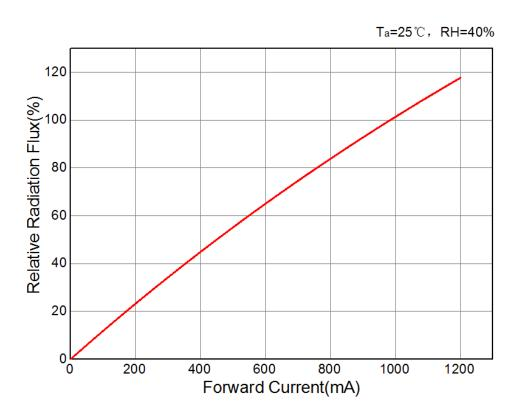
REV NO: 1.0 DATE: Oct./2017 PAGE: 5 OF 10



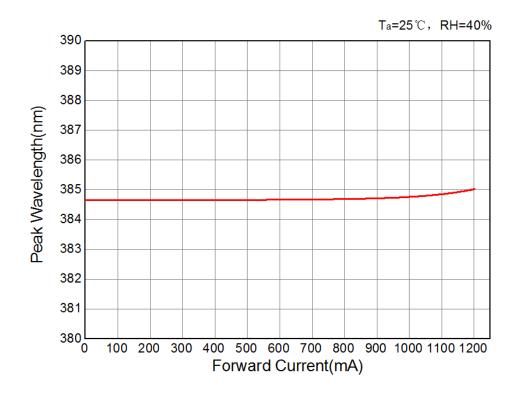
HONGLIZHIHUI 鸿利智汇 High Power UV LED CMH235A2V112Z1



3.Relative Radiation Flux vs Forward Current



4.Peak Wavelength vs Forward Current



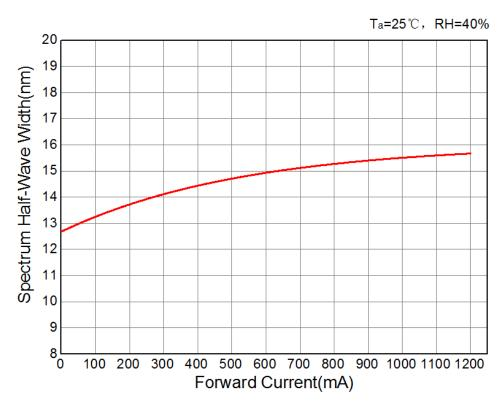
Copyright@2017 Bytech Electronics Co., Ltd. All rights reserved.

REV NO: 1.0 DATE: Oct./2017 PAGE: 6 OF 10



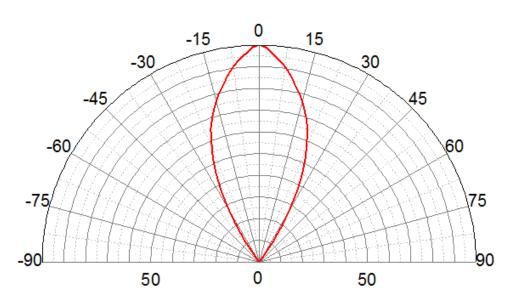
HONGLIZHIHUI
 鸡利智汇High Power UV LED
CMH235A2V112Z1

5.Spectrum Half-Wave Width vs Forward Current



6.Spatial Distribution Graph



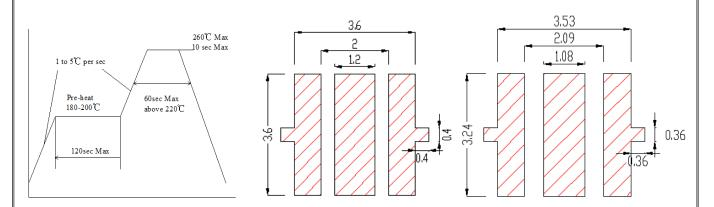




High Power UV LED CMH235A2V112Z1



Product Application Information



Recommended Reflow Soldering Condition (Lead-free solder)

Recommended Soldering pad Layout
(Unit: mm)

Recommended Soldering Mask Layout
(Unit: mm)

Notes:

- *This LED is designed to be reflow soldered on to a PCB. If dip soldered or hand soldered, Bytech cannot guarantee its reliability.
- *Reflow soldering must not be performed more than twice.
- *Avoid rapid cooling. Ramp down the temperature gradually from the peak temperature.
- *Nitrogen reflow soldering is recommended. Air flow soldering conditions can cause optical degradation, caused by heat and/or atmosphere.
- *Since the glass used in the encapsulating glass is fragile, do not press on the encapsulant glass.

 pressure can cause nicks, chip-outs, encapsulant delamination and deformation, and wire breaks, decreasing reliability
- *Repairing should not be done after the LEDs have been soldered.
- It should be confirmed beforehand whether the characteristics of the LEDs will or will not be damaged by repairing.
- *The Die Heat Sink should be soldered to customer PCB. If it is difficult or impossible, use high heat-dissipating adhesive.
- *When soldering, do not apply stress to the LED while the LED is hot.
- *When using a pick and place machine, choose an appropriate nozzle for this product.
- *When flux is used, it should be a halogen free flux. Ensure that the manufacturing process is not designed in a manner Where the flux will come in contact with the LEDs.
- *Make sure that there are no issues with the type and amount of solder that is being used.

REV NO: 1.0 DATE: Oct./2017 PAGE: 8 OF 10



High Power UV LED CMH235A2V112Z1

Under Development	
Mass Production	•

CAUTIONS

1. Handling Precautions

- Do not handle the LEDs with bare hands as it will contaminate the LEDs surface and may affect the optical characteristics.
- When handling the product with tweezers, be careful not to apply excessive force to the glass. Otherwise, the glass can be cut, chipped, delaminate or deformed, causing wire-bond breaks and catastrophic failures.
- Dropping the product may cause damage.

2. Electrostatic Discharge (ESD)

• The product are sensitive to static electricity or surge voltage. ESD can damage a die and its reliability. When handling the products, the following measure against electrostatic discharge are strongly recommended:

Eliminating wrist strap, ESD footwear, clothes, and floors

Grounded workstation equipment and tools

ESD table/shelf mat made of conductive materials

- Ensure that tools, jigs and machines that are being used are properly grounded and that proper grounding techniques are used in work areas. For devices/equipment that mount the LEDs, protection against surge voltages should also be used.
- The customer is advised to check if the LEDs are damage by ESD When performing the characteristics inspection of the LEDs in the application.

Damage can be detected with a forward voltage measurement at low current(≤1mA).

3. Eye Safety

- Please proceed with caution when handling any UVLEDs driven at low or high current. Since UV light can be harmful to eyes, do Not look directly into the UV light, even through an optical instrument.
- UV protective glasses are required to use in order to avoid damage by UV light in case of viewing UV light directly.



Copyright@2017 Bytech Electronics Co., Ltd. All rights reserved.

REV NO: 1.0 DATE: Oct./2017 PAGE: 9 OF 10



HONCLIZHIHUI 鸿利智汇 High Power UV LED CMH235A2V112Z1

Under Development	
Mass Production	•

History of Revision

Revision	Date	Contents of Revision Change	Remark
REV NO: 1.0	2017.10.30	New Establishment	

REV NO: 1.0 DATE: Oct./2017 PAGE: 10 OF 10