UNISONIC TECHNOLOGIES CO.,LTD

1607 **CMOS IC**

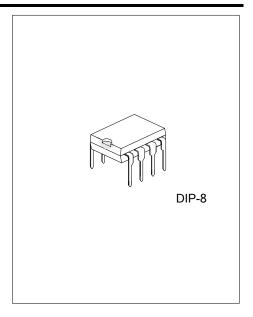
6 TONES SIREN/ALARM **SOUND GENERATOR**

DESCRIPTION

The UTC 1607 is a CMOS IC and design for 6 different alarm sounds application. The sound of UTC 1607 can opertate in cycling sequence.


FEATURE

- * Low operating voltage: 2V ~ 5V.
- * On-chip RC oscillator.
- * Low stand by current.
- * CMOS process.

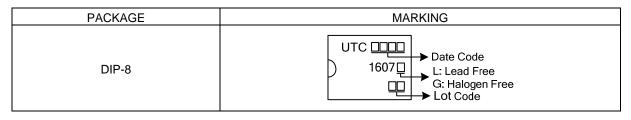


ORDERING INFORMATION

Ordering	Number	Dealtons	Packing	
Lead Free	Halogen Free	Package		
1607L-D08-T	1607G-D08-T	DIP-8	Tube	

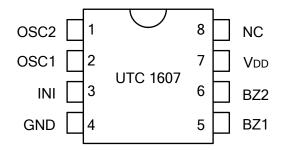


MARKING INFORMATION



www.unisonic.com.tw 1 of 4

■ PIN CONFIGURATION



■ PIN DESCRIPTION

PIN NO.	PIN NAME	I/O	DESCRIPTION	
1	OSC2		Oscillator pin with external resistor.	
2	OSC1	0		
3	INI	ı	An internal pull-up resistor. Might disable BZ1, BZ2, when connected to GND.	
4	GND		Power supply pin (-)	
5	BZ1	0	Audio output pins	
6	BZ2	0		
7	V_{DD}		Power supply pin (+)	
8	NC		No connecting	

1607 *cmos ic*

ABSOLUTE MAXIMUM RATINGS

PARAMETER	SYMBOL	RATINGS	UNIT
Supply Voltage	V _{CC}	-0.3 ~ 6	V
Input Voltage	V _{IN}	-0.3 ~ V _{CC} +0.3	V
Output Voltage	V _{OUT}	-0.3 ~ V _{CC} +0.3	V
Operating Temperature	T _{OPR}	-20 ~ +85	°C
Storage Temperature	T _{STG}	-40 ~ +150	°C

Notes: 1. Absolute maximum ratings are those values beyond which the device could be permanently damaged.

Absolute maximum ratings are stress ratings only and functional device operation is not implied.

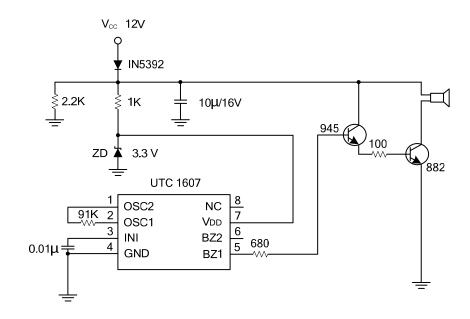
■ ELECTRICAL CHARACTERISTICS

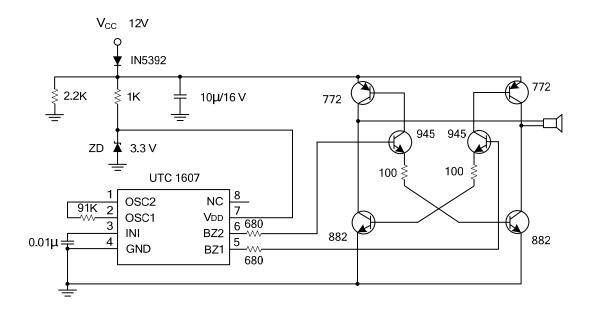
PARAMETER		SYMBOL	MIN	TYP	MAX	UNIT
Operating Voltage		V _{CC}	2	3	5	V
Operating Current		I _{OP}		300	500	uA
BZ1, BZ2 Driving Current	High	I _{OH}	1			mA
	Low	I _{OL}	1			mA
Operating Frequency		F _{OP}	70	110	128	kHz

^{2.} The device is guaranteed to meet performance specification within $0^{\circ}\text{C} \sim 70^{\circ}\text{C}$ operating temperature range and assured by design from $-20^{\circ}\text{C} \sim 85^{\circ}\text{C}$

1607 *cmos ic*

■ APPLICATION CIRCUIT





UTC assumes no responsibility for equipment failures that result from using products at values that exceed, even momentarily, rated values (such as maximum ratings, operating condition ranges, or other parameters) listed in products specifications of any and all UTC products described or contained herein. UTC products are not designed for use in life support appliances, devices or systems where malfunction of these products can be reasonably expected to result in personal injury. Reproduction in whole or in part is prohibited without the prior written consent of the copyright owner. The information presented in this document does not form part of any quotation or contract, is believed to be accurate and reliable and may be changed without notice.